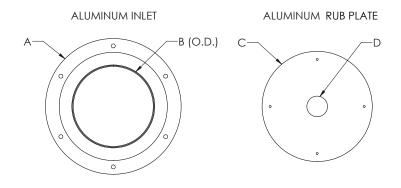
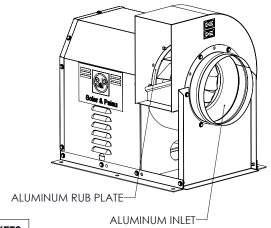
AMCA C ASSEMBLY KIT FOR SERIES CM





CM MODEL	A (IN)	B (IN)	C (IN)	D (IN)	NO. RIVETS
10	12-5/8	7-3/4	10-1/4	1-15/16	4
12	15-1/16	9-3/16	13-1/16	1-15/16	4
14	16-5/8	10-1/4	14-11/16	1-15/16	4
16	18-1/4	11-9/16	16-3/8	1-15/16	4
18	20-1/4	12-7/8	18-5/16	1-15/16	6
20	22-7/16	14-1/2	20-3/8	1-15/16	6
22	25-1/16	16-3/8	22-15/16	1-15/16	6
24	27-15/16	18-5/16	25-5/8	1-15/16	6
27	30-7/8	20-7/16	28-11/16	2-1/2	8
30	34-5/16	23	31-7/8	2	8
36	38	25-11/16	35-13/16	2-11/16	8

NOTE: DIMENSIONS ROUNDED TO NEAREST 1/16"

ACCESSORY MODEL	1	2	3	4	5	REMARKS

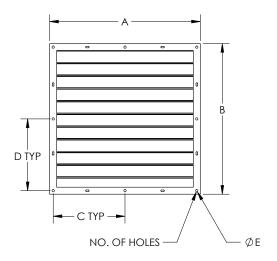
Project:	Culo mitto du
Customer:	Submitted:
Location:	Approved:



DISCHARGE DAMPERS FOR SERIES CM

Features

- Heavy-duty interconnecting blade design opens by velocity.
- Helps prevent the entry of unwanted objects and backdrafts.
- Outlet flange is required (included with damper).
- Maximum temperature is 200 degrees F.
- Maximum face velocity is 3500 FPM.
- Not for UL762 use.
- Damper cannot be used with TAD, DB, & BAD positions.



CM MODEL	A (IN)	B (IN)	C (IN)	D (IN)	E (IN)	NO. OF HOLES
10	9-9/16	15-3/16	4-1/16	6-7/8	3/8	8
12	11-5/16	18-7/16	4-15/16	5-11/16	3/8	10
14	12-1/4	20-5/16	5-7/16	6-5/16	3/8	10
16	13-5/16	22-7/16	5-15/16	7	3/8	10
18	14-5/8	24-7/8	6-5/8	7-7/8	3/8	10
20	16-1/16	27-5/8	7-3/8	8-3/4	3/8	10
22	17-9/16	30-5/8	5-3/8	7-5/16	3/8	14
24	19-9/16	34	6-1/16	8-3/16	3/8	14
27	21-3/8	37-7/8	6-5/8	9-1/8	3/8	14
30	23-1/2	42-1/8	5-1/2	8-3/16	3/8	18
36	25-15/16	47	6-1/8	9-1/8	3/8	18

NOTE: DIMENSIONS ROUNDED TO NEAREST 1/16"

ACCESSORY MODE	L	1	2	3	4	5	REMARKS
Project: Submitted:							

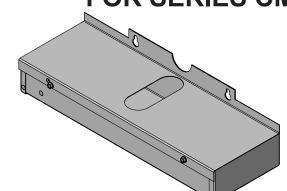
JencoFan will not be responsible for fabrication changes or errors resulting from customer use of a non-current submittal drawing.



Approved: _

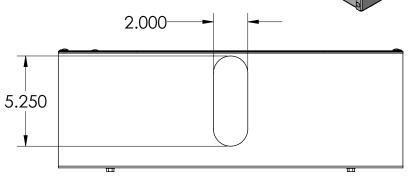
Location: __

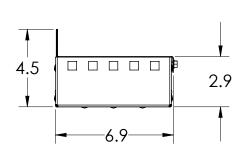
GREASE TROUGH FOR SERIES CM

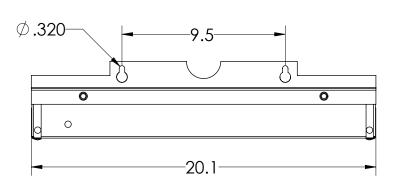


Features

- Allows grease to collect in an easy to service container keeping roof area clean.
- Design allows for water and grease separation.
- · Weather resistant aluminum construction.







ACCESSORY MODEL	1	2	3	4	5	REMARKS

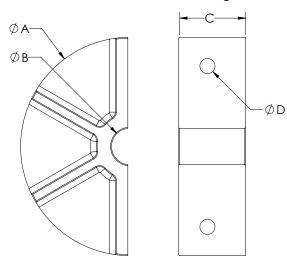
Customer: Submitted:	
Location: Approved:	

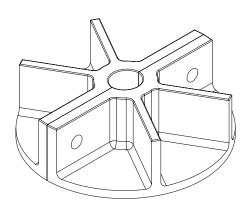


HEAT SLINGER FOR SERIES CM

Features

- 2-Part cast aluminum cooling disk mounted on the fan shaft between the inboard bearing and fan housing.
- The disc dissipates heat conducted along the fan shaft and promotes air circulation in the motor compartment.
- · Extends motor and bearing life.
- · Comes standard when ordering cULus793 listing.





CM MODEL	A (IN)	B (IN)	C (IN)	D (IN)
10	4-1/2	3/4	1-3/8	5/16
12-16	4-1/2	1	1-3/8	5/16
18-24	8-11/16	1-1/2	1-3/8	7/16
27-30	10-1/4	1-3/4	1-7/16	7/16
36	10-1/4	2-3/16	1-7/16	7/16

NOTE: DIMENSIONS ROUNDED TO NEAREST 1/16"

1	2	3	4	5	REMARKS
	1	1 2	1 2 3	1 2 3 4	1 2 3 4 5

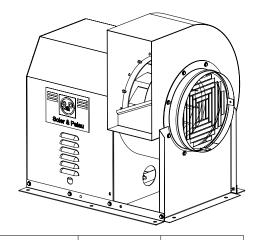
Project:	
Customer:	Submitted:
	Approved:
Location:	

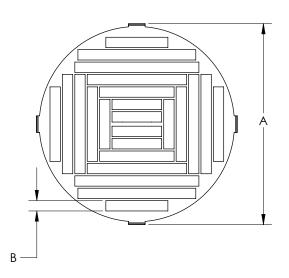


INLET GUARDFOR SERIES CM

Features

- · Heavy-gauge galvanized steel construction.
- Protects people and the fan entrance from unwanted debris in non-ducted installations.
- Inlet guards meet OSHA guidelines.





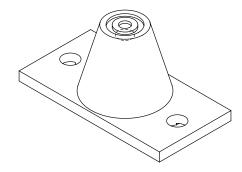
CM MODEL	A (IN)	B (IN)
10	9-9/16	5/8
12	12-1/8	5/8
14	13-3/4	5/8
16	15-1/2	5/8
18	17-7/16	5/8
20	19-7/16	5/8
22	21-13/16	5/8
24	24-9/16	5/8
27	27-11/16	3/4
30	31-1/4	3/4
36	35-3/16	3/4

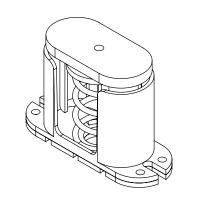
ACCESSORY MODEL	1	2	3	4	5	REMARKS

Project:	Code and the de
Customer:	Submitted:
Location:	Approved:



VIBRATION ISOLATORS FOR SERIES CM





CM MODEL	NEOPRENE ISOLATOR RATED CAPACITY (LBS)	SPRING ISOLATOR RATED CAPACITY (LBS)
10	45	75
12	75	75
14	75	75
16	75	75
18	125	125
20	125	125
22	235	200
24	235	200
27	235	310
30	380	310
36	380	310

NOTE: RATED CAPACITY PER ISOLATOR. EACH KIT COMES WITH 4 ISOLATORS.

ACCESSORY MODEL	1	2	3	4	5	REMARKS

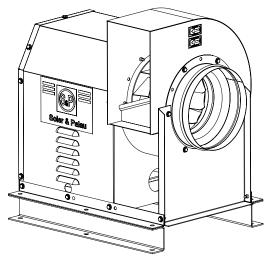
Project:	Cultivalitade
Customer:	Submitted:
Location:	Approved:

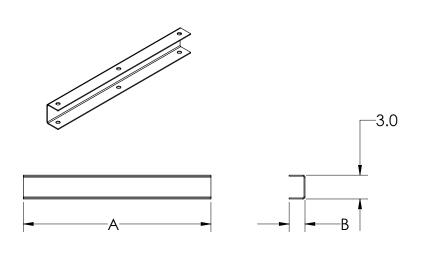


MOUNTING RAILS FOR SERIES CM

Features

- Heavy-duty 10GA galvanized steel construction.
- Raises the CM unit 3in.
- Easily mounts to CM bottom angles.





CM MODEL	A (IN)	B (IN)
10	23-5/8	2
12	27	2
14	28-5/8	2
16	29-3/4	2-1/2
18	35-1/4	2-1/2
20	36-7/8	2-1/2
22	38-1/2	2-1/2
24	40-1/4	2-1/2
27	43-5/8	2
30	51-1/4	2
36	52-3/8	2

ACCESSORY MODEL	1	2	3	4	5	REMARKS

Project:	
Customer:	Submitted:
	Approved:
Location:	



OUTLET GUARD FOR SERIES CM

Features

- Heavy-gauge wire protects people and unwanted debris from entering fan outlet.
- Outlet guard comes with outlet flange.
- Not for UL762 use.
- Outlet guards meet OSHA guidelines.

CM MODEL	A (IN)	B (IN)
10	9	14-3/4
12	11	18
14	12	20
16	13	22
18	14	24-1/2
20	15-3/4	27-1/4
22	17-1/4	30-1/4
24	19-1/4	33-3/4
27	21	37-1/2
30	23	41-3/4
36	25-1/2	46-1/2

NOTE: DIMENSIONS ROUNDED TO NEAREST 1/4"

ACCESSORY MODEL	1	2	3	4	5	REMARKS

Project:	Culturalities du
Customer:	Submitted:
Location:	Approved:
2004.0	

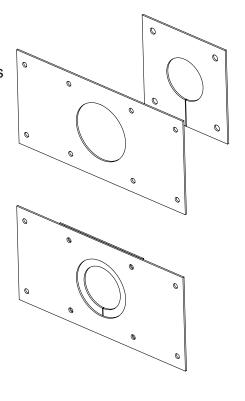


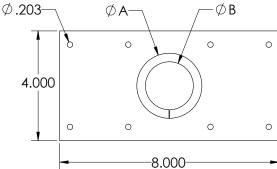
SHAFT SEAL FOR SERIES CM

Features

- 14GA aluminum cover plate secures seal and prevents sparks.
- Seal is made from non-asbestos fibrous material.
- Helps reduce heat and air transfer from the wheel compartment.

CM MODEL	A (IN)	B (IN)
10	2	3/4
12	2	1
14	2	1
16	2	1
18	2	1-1/2
20	2	1-1/2
22	2	1-1/2
24	2	1-1/2
27	2	1-3/4
30	2	1-3/4
36	2.375	2



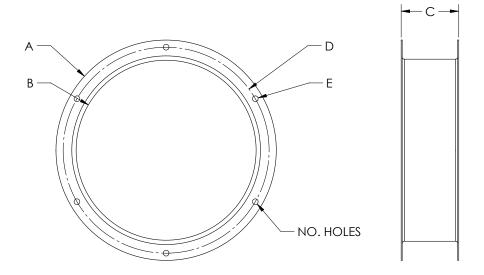


ACCESSORY MODEL	1	2	3	4	5	REMARKS

Project:	Culturalitate
Customer:	Submitted:
Location:	Approved:
2004.0	



U-FLANGE INLET FOR SERIES CM



CM MODEL	A (IN)	B (IN)	C (IN)	D (IN)	E (IN)	NO. HOLES
10	12-1/16	9-13/16	3-1/8	11-1/4	5/16	6
12	15-1/4	12-3/8	4-3/4	14	5/16	8
14	16-5/8	14	4-3/4	15-1/2	3/8	8
16	18-5/16	15-3/4	4-3/4	17-1/4	3/8	8
18	20-5/16	17-11/16	4-3/4	19-3/16	3/8	8
20	22-1/4	19-11/16	4-3/4	21-5/16	3/8	8
22	25-7/16	22	4-3/4	23-3/4	3/8	8
24	28-3/16	24-13/16	4-3/4	26-9/16	3/8	8
27	31-5/16	27-15/16	4-3/4	29-9/16	3/8	8
30	34-7/8	31-1/2	4-3/4	32-15/16	1/2	12
36	38-13/16	35-7/16	4-3/4	36-3/4	1/2	12

NOTE: DIMENSIONS ROUNDED TO NEAREST 1/16"

ACCESSORY MODEL	1	2	3	4	5	REMARKS
Project: Customer: Location:						Submitted:

